Annals of Short Reports



Correcting $\Omega 6/\Omega 3$ ratio Through Combating Oxidation is the Key to the Success for Better Health

Vijai KS Shukla*

President, International Food Science Centre A/S, Denmark

Introduction

In human nutrition, we need to balance $\omega 6/\omega 3$ ratio in our foods. Our research has shown internal stabilization is the solution to eliminate oxidation problems in oils and fats, and thus can be an asset in designing foods. Thus, high incorporation of $\omega 3$ will be possible eliminating oxidation values and create intact lipids. Our internal stabilized Nutridan with very low $\omega 6/\omega 3$ ratio (0.5) will help to correct $\omega 6/\omega 3$ ratio in foods with extremely high stability.

- $\omega 6/\omega 3$ ratio and oxidative stability are major factors to consider usage of polyunsaturated fatty acid oils in all foods, especially in bakery products.
- $\omega 3$ requirements and balancing $\omega 6/\omega 3$ ratio can be achieved with more stable vegetable oil source.
- Internal stabilization of vegetable oils with anti-oxidants such as rosemary extracts can serve the purpose to elevate the shelf life of oils by eliminating oxidation problems with natural/organic ingredients.

"My tastes are simple and I am satisfied with the best"-Winston S. Churchill and Oscar Wilde Food is all about balance, it's all about taste; Medicines and food have a common origin. This ancient proverb is, in one form or another, core to the medicinal folklore of almost all cultures around the globe. Modern science, however, is only now beginning to provide solid evidence for this concept. There is ample evidence that certain vitamins - and particularly their antioxidants activities - can help to prevent or delay the onset of diseases such as heart disease and cancer [1]. However, a host of nonnutritive components of plant foods, especially polyphenols and phytoestrogens, have come to be recognized as "chemo preventers" (i.e. naturally occurring chemical component with the strong capacity to prevent certain diseases). Tracing back to 1929 to the historic volume 82 of the Journal of Biological Chemistry clearly reveals two opposing views, developed by Mc Amis and co-workers [2] and the husband-and-wife team of George and Mildred Burr [3], regarding the essentiality of ω6 and ω3 fatty acids. The high impact of linoleic acid, the so-called ω6 Essential Fatty Acid (EFA), became a focus in the minds of scientists and technologists, leading to overconsumption of linoleic acid containing products. Not much attention was paid to the findings of Mc Amis and co-workers. For the last three decades, human nutrition research has concentrated on establishing the benefits of oils rich in essential Polyunsaturated Fatty Acids (PUFA) and Long-Chain Polyunsaturated Fatty Acids (LCPUFA) to human physiological functions. Research has shown that EFA are important to living systems and to the regulation of life processes. PUFA and LCPUFA in the $\omega 3$ and $\omega 6$ families are the precursors of prostanoids and eicosanoids that have a variety of biological activities. ω3 fatty acids are known to have a direct effect on the heart muscle itself: increasing blood flow, decreasing arrhythmias, improving arterial flexibility and altering other cellular processes that are associated with heart functions [4]. Paleolithic man was a hunter-gatherer, eating lean meat, fish, green vegetables, fruits, nuts and berries and exercising heavily and often. In modern Western society, the human diet is composed mainly of wheat, maize (corn), rice and a variety of precooked or industrially fried food, leading to a relative deficiency of ω3 PUFA. The uge intake of undesired oxidized oils from various food sources, coupled with a lack of exercise, also contributes significantly to the deterioration of human health. This EFA imbalance is exacerbated by consumptions of meat from animals fed a diet of grain relatively rich in $\omega 6$ PUFA rather than wild plants with high ω 3 content. Even farmed fish contain lower amount of ω 3 PUFA than those living in the wild. Overall, the ratio of $\omega 6/\omega 3$ PUFA in the modern diet is as high as 20-25:1, instead of the ideal ratio of 1:1. The $\omega 6/\omega 3$ ratio in the brain is 1:1, in fat tissues 5:1 and in other tissues 4:1

OPEN ACCESS

*Correspondence:

Vijai KS Shukla, President, International Food Science Centre A/S, Denmark, E-mail: gamma1948@hotmail.com

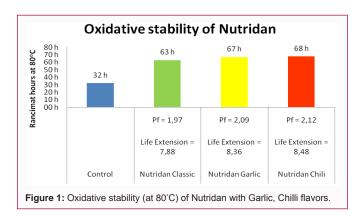
Received Date: 25 May 2018 Accepted Date: 28 May 2018 Published Date: 04 Jun 2018

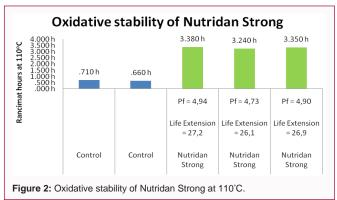
Citation:

Shukla VKS. Correcting Ω 6/ Ω 3ratio Through Combating Oxidation is the Key to the Success for Better Health. Ann Short Reports. 2018; 1(1): 1005.

Copyright © 2018 Vijai KS Shukla. This is an open access article distributed under the Creative Commons Attribution License, which permits unrestricted use, distribution, and reproduction in any medium, provided the original work is properly cited.

Vijai KS Shukla Annals of Short Reports





Total Imbalance of Ω6/Ω3 Fatty Acids Ratio in Human Health

This total imbalance in western diet today contributes heavily to the pathogenesis of many chronic diseases, including cardiovascular diseases, obesity, depression and eczema, etc.

The Return of Ω_3 Acids Into The Food Supply

 $\omega 3$ fatty acids must be incorporated in foods rather than be used solely as a dietary supplement. Furthermore, the development of a variety of ω3-rich foodstuffs would allow increased dietary intakes with little change in dietary habits. In the diet ω 3 fatty acids can be increased by using oils rich in α -linolenic acid (18:3 ω 3) and the ω 6/ ω 3 ratio reduced by avoiding vegetable oils rich in linoleic acid (18:2 ω 6). The use of vegetable oils that are rich in oleic acid (18:1) and linoleic acid (18:2), e.g., rapeseed/canola oil, also improves the $\omega 6/\omega 3$ ratio in the diet due to its higher content of $\omega 6$ fatty acids. The International Food Science Centre has recently developed a nutritional oil blend, Nutridan, from cold-pressed vegetable oils. The oil has a very high $\alpha\text{-linolenic}$ acid (18:3, $\omega3)$ content and $a\omega6/\omega3$ ratio less than 1. This oil can be used in baked goods, such as breads, croissants, buns and cakes, it is also suitable or making table spreads mayonnaise and salad dressing. It can be encapsulated for various pharmaceutical applications as well. The unique property of Nutridan is that by continuous use of this product to one can reduce the $\omega 6/\omega 3$ ratio to half within a period of 12 weeks. Excessive intake of ω 6 generates inflammation whereas $\omega 3$ produces anti-inflammatory compounds [4]. All major diseases start in the body and progress slowly to more serious conditions. We have successfully demonstrated that by modulating diet with 30 grams of Nutridan per day, for a period of 12 weeks only, we could seriously reduce the $\omega 6/\omega 3$ ratio in average more than 35% which in turn resulted in better health in terms of wellbeing, new energy, reduced blood pressure, reduced blood sugar

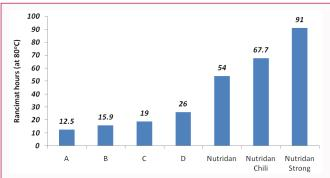


Figure 3: Oxidative stability of Nutridan, Nutridan Classic and Nutridan Strong compared with other oils in the market (A, B, C and D).

and cholesterol. While Nutridan manipulation did result in improved $\omega 6/\omega 3$ ratio, we must emphasize that our manipulation success could be attributed to our Internally Stabilized process, which provides totally intact non-oxidized lipid. The most important feature of Nutridan is its high oxidative stability (Figure 1 and 2) compared to other similar oils available in the market, (Figure 3). Oils rich in PUFA are highly sensitive to oxidation. Exposure of polyunsaturated oil to air, heat and light leads to a free radical chain reaction at the allylic carbon atom yielding a variety of oxidized products. The first of which is unstable hydro peroxides that readily furnish the short-chain volatile aldehydes responsible for the odors and flavors associated with rancid fat. Determination of the anisidine value, which measures the amount of aldehydes produced, is indicative of the extent of these oxidative effects. We faced enormous problems in stabilizing ω3 fatty acids because of their sensitivity toward oxidation. Numerous papers describe these problems in detail and also provide solutions to eradicate these in future production processes. Our work [6] and that of others have shown that the anisidine value of many encapsulated EFA oils can be as high as 6.0, with a peroxide value of 6.9, whereas for fish oil capsules it vary from 14.3 to 34.0. These polyunsaturated oils due to their high degree of unsaturation are easily oxidized and form complex mixtures of high molecular weight oxidation products which are injurious to our health. We were the first to demonstrate the presence of these materials in encapsulated health oils [7].

Stabilization of Nutritional PUFA Oil with Natural Antioxidants

Nutridan has been internally stabilized with natural antioxidants from rosemary leaves, giving a Totox value (2 x peroxide value + anisidine value) of less than 3, ex-works. Rosemary extracts are obtained from the herb Rosmarinus officinalis, which is native to the Mediterranean and North Africa. Rosemary is known for its seasoning, healing, antiseptic and antibiotic properties [8]. Research found that the antioxidant properties of rosemary extracts are due to the high content of diterpenes, namely, carnosic acid and carnasol (together the account of over 90% of the antioxidant activity [9]), epirosmanol, isorosmanol and others. The flavonoids luteolin, found in rosemary leaves, also has antioxidant properties. Antioxidants from rosemary leaves, act as: (a) inhibitors of lipid peroxidation, (b) metal chelators and (c) active scavengers for superoxide radicals. It is proven fact that dietary lipids and antioxidant nutrients such as rosemary extract influence bone formation and cartilage biology. Free radical damage contributes to the etiology many diseases conditions such as cardiovascular, inflammatory, cataract and cancer. Natural antioxidants such as Rosemary hold a great promise in preventing

Vijai KS Shukla Annals of Short Reports

free radical induced tissue damage, by preventing the formation of radicals, scavenging them or by promoting their decomposition [10]. To control the development of rancidity in the manufacture of top-quality PUFA oils, the following precautions must always be taken:

- Use high-quality, freshly produced raw materials
- Always store in a cool, dark and dry place under an inert atmosphere of nitrogen
- Use stainless steel drums, containers or tanks to avoid trace metal contamination
- Use stringent quality control to avoid mixing any old oils in any part of the process
- Prolong shelf life using the optimal level of antioxidants
- Heat the oils to the minimum practical temperature required for processing. All forms of excess heating should be avoided.
- Avoid air leakage. Any micro leakage allowing the influx of even trace amounts of air can induce the development of thermal polymers, oxidative polymers and thermal oxidative polymers.

Future Perspectives

We are totally lagging behind in the food industry to provide consumers balanced and totally intact (non-oxidized) foods. In the past, the food industry focused on improving processing and increasing product shelf life. Now the product development focus is on nutritional quality. The definition of food safety needs to expand in order to include nutrient structural changes and food composition. The scientific base for product development and collaboration among agricultural, nutritional and medical scientists is far away from

fusion. This should result in greater involvement to respond to an ever-increasing consumer interest in the health attributes of food. Foods should be designed to be balanced with built-in properties of our taste buds and thus in essence provide consumers the products for better and safer health. Formulators have so much to offer in this field, but they are lacking perfection to deliver the final products.

References

- Weisburger JH, Vitamin antioxidants and disease prevention, in Natural antioxidants, Shahidi F, eds, Champaign, Illinois: AOCS Press. 1997.
- 2. McAmis AJ, WE Anderson, LB Mendel, J Biol Chem. 1929;82:247.
- 3. Burr GO, Burr MM, Ibid. 1929;82:345.
- Simopoulos AP. Evolutionary aspects of diet: the omega-6/omega-3 fatty acid ratio and genetic variation: nutritional implications for chronic diseases. Biomed Pharmacother. 2006;60(9):502-7.
- 5. Simopoulos AP. Evolutionary aspects of diet: the omega-6/omega-3 fatty acid ratio and the brain. Mol Neurobiol. 2011;44(2):203-15.
- Shukla VKS, Perkins EG. Rancidity in encapsulated health-food oils. Inform. 1998;9.
- Shukla VKS. Perkins EG. The presence of oxidative polymeric materials in encapsulated fish oils. Lipids. 1991;36.
- 8. Schwarz K, Phenolic diterpenes from rosemary and sage, in Functional foods, vol2, Biochemical and Processing Aspects, J Shi, M Mazza and LM Maguer, eds, Boca Raton, Florida: CRC Press. 2002.
- Aruoma OI, Halliwell B, Aeschbach R, Loligers J. Antioxidant and prooxidant properties of active rosemary constituents: carnosol and carnosic acid. Xenbiotica. 1992;22(2):257-68.
- 10. Russo GL. Dietary n-6 and n-3 polyunsaturated fatty acids: From biochemistry to clinical implications in cardiovascular prevention. Biochem Pharmacol. 2009;77(6):937-46.